









G3500 Z-BAR/X-TRA/TELE Developed as powerful and reliable machines, the G3500 models are ready to work in many sectors. These compact and versatile machines can be used in construction and demolition, at nurseries, municipalities, gardeners and for agricultural applications. Users are offered a comfortable and safe working environment with good visibility which leads to efficient execution of the working activities.

Compact design, big in performance



DISTINCTIVE POWER

Like all GIANT machines, the G3500 models will distinguish themselves by a high tipping load compared to their own weight. Combined with a powerful, 66 hp diesel engine, hydrostatic 4-wheel drive with automotive control and 100% switchable locking on both 14-ton axles. Due to a powerful locking on both 14-ton axles, significant performance is ensured.

TOBROCO-GIANT has developed the G3500 models entirely in-house. Only the best components have been chosen and tested extensively before they were applied to the G3500 series. TOBROCO-GIANT works closely with quality suppliers like Bosch Rexroth, Comer, Kubota and Hydac during the development of new machines. For high reliability and maximum use of the machines, all components are extensively tested under harsh conditions. This results in proven reliability, low consumption costs and a high residual value.



TYPES	G3500 Z-BAR	G3500 X-TRA	G3500 TELE
Service weight ¹	3.800 kg	3.700 kg	4.000 kg
Lifting capacity	2.800 kg	3.225 kg	See graph (page 15)
Tipping load	2.500 kg	4.100 kg	See graph (page 15)
Lifting height	3.292 mm	2.703 mm	4.312 mm
Length without bucket	3.860 mm	3.760 mm	4.067 mm
Width	1.340 mm	1.340 mm	1.340 mm
Machine height	2.275 mm	2.275 mm	2.275 mm

¹ Measured with cabin, driver, full fuel tank and earthbucket,





and the



- WORKING COMFORTABLY A comfortable working environment has been created in the cabin, therefore long working days are no problem.
- **2.** WORK SAFELY The cabin and safety roof are ROPS/FOPS certified on international standard. The use of narrow styles and skylight gives the operator all-round visibility and an excellent view on his work to allow safe and precise operation.
- **3.** EASY SERVICE Daily checks and maintenance can be carried out quickly and in a safe manner because service points are easily accessible.
- **4.** POWERFUL PERFORMANCE The machines are driven by a powerful, 66 hp Kubota engine which provides powerful performance. The engine is equipped with a catalytic converter (DOC) and soot filter (DPF) and meet the latest EU Stage V, clean engine standards.
- **5. COMPACT DESIGN** The compact dimensions ensure that the machines can operate in small spaces and even can be used indoors.
- **6.** MANEUVERABILITY AND STABILITY The articulated pendulum swing system provides manoeuvrability and stability. Unevennesses are absored without any compromise to the performance.

- **7.** PRODUCTIVITY The hydrostatic 4-wheel drive with automotive control and 100% switchable lock on meets 14-tons axles, always provides enough grip, a lot of pulling force for smooth movement.
- **8.** VERSATILITY Simply change the attachment and adjust the machine to your working conditions.
- **9. HYDRAULIC POSSIBILITIES** The standard double-acting function at the front (mechanically operated) can easily be expanded with additional hydraulic functions and a tandem pump.
- **10.** SPEED With a travel speed of 30 km/h, the machines can move quickly to the next working area or transport materials in no time.
- **11.** CHOOSE THE MACHINE FOR YOUR WORK The G3500 can be configured completely according to your wishes. Depending on your work you choose a Z-bar, X-TRA or TELE version with correct options.
- **12. SOLID INVESTMENT** The G3500 is a solid investment because of its reliability and high productivity. Only the best components have been chosen and tested extensively before they were applied.

5











STABILITY AND MANEUVERABILITY

The articulated pendulum joint provides the G3500 a lot of stability and manoeuvrability. The system ensures that all four wheels remain on the ground, even when working on uneven terrain. This allows the driver to work safely while having sufficient traction all the time.

"The versatile TOBROCO-GIANT telehandler provides the best reach, power, visibility, maneuverability and stability for our operations."

Oliver Paul, Director, Suffolk Food Hall Ltd









The spacious and easily accessible cabin of the G3500 is designed for optimum ease of use. The steering column is fully adjustable and all necessary information can easily be read from a central display. The air suspension seat with headrest is luxurious and easy to adjust for good posture. While using the multi-functional joystick, the operator can rest his arm on an ergonomically shaped armrest. All key functions are close to the joystick so that they can be operated without effort.



WORK SAFELY

The machines are equipped with a safety roof as standard this can optionally be extended to a full-option cabin. The cabins of the G3500 machines have been extensively tested on safety by an independent authority and are ROPS/FOPS certified by international standard. All-round visibility gives the operator an excellent view on his working area and allows safe and precise operation.



ELECTRONIC CONTROL

Information about coolant, regeneration, etc., can be read from the dashboard so that the driver can always see these important data during work.

360° all-round visibility from the cabin



200+ attachments

Our attachments are developed entirely in-house so that they deliver the best results when working on our machines. TOBROCO-GIANT offers more than 200 different attachments so your machine can be used all year long. By choosing the right attachment it is possible to adjust your GIANT to working conditions for agricultural purposes, construction, material handling, private use and many other areas of application. Get every job done with just one machine!































HYDRAULIC QUICK COUPLER

The G3500 models are equipped with a hydraulic quick coupler as a standard. This makes it possible to change attachments safely and within seconds.

MOUNTING SYSTEMS

TOBROCO-GIANT offers a wide range of mounting systems, enabling you to use the

One machine for every job





















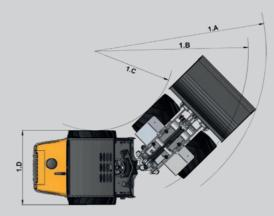
TECHNICAL DATA					
TYPE	G3500 Z-BAR	G3500 X-TRA	G3500 TELE		
Service weight ¹	3.800 kg	3.700 kg	4.000 kg		
Lifting capacity	2.800 kg	3.225 kg	See graph		
Tipping load ²	2.500 kg	4.100 kg	See graph		
SIZE AND SPEED					
Lifting height ²	3.292 mm	2.703 mm	4.312 mm		
Length without bucket	3.860 mm	3.760 mm	4.067 mm		
Machine height ³	2.275 mm	2.275 mm	2.275 mm		
Width on standard tyres		1.340 mm			
Standard tyres		11.5/80-15.3 AS			
Travel speed (depending on country choice and road specification)	0-10 km/h,	0-10 km/h, 0-30 km/h (with automatic gear)			
ENGINE	Kubota V240	Kubota V2403-CR-TE5B DOC/DPF (STAGE V)			
Cylinders		4			
Power		66 HP / 48,5 kW			
Туре		Turbo Diesel			
Fuel tank capacity		68			
Oil capacity		60 I			
POWERTRAIN					
Туре	Ну	Hydrostatic 4 wheel drive			
Transmission		Automotive control			
Differential	100% electri	100% electrical differential lock on both axles			
Final drive	14 tons axle	14 tons axles with heavy planetary end drive			
Pulling force standard		39.000 N			
Driving hydraulics		112 ltr/min (450 bar)			
Working hydraulics		70 ltr/min (220 bar)			
Parking brake		Drum brakes			

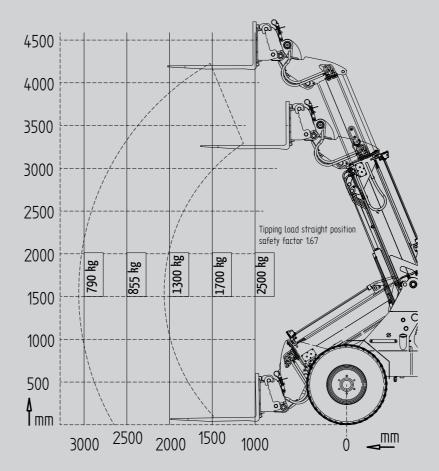
STANDARD MACHINE FEATURES			
LIFTING ARM	Z-BAR	X-TRA	Telescopic
GIANT hydraulic quick change system	Std	Std	Std
ROPS/FOPS safetyroof incl. safety doors left and right	Std	Std	Std
Luxury air suspended seat with safety belt, armrest and extended backrest	Std	Std	Std
Double acting hydraulic function on lifting arm (mechanical)	Std	Std	Std
Modular cylinder option (MCO)	0	0	Std
Transport securing device	0	0	Std
Hose rupture protection on lift cylinder	0	0	Std
Floating position on lifting cylinder(s)	Std	Std	0
Hydraulic servicebrake on 4 wheels	Std	Std	Std
Working light (halogen) front, on lifting arm	Std	Std	Std
Battery, 77 Ah	Std	Std	Std
Main switch	Std	Std	Std
Anti-theft protection with access code (not certified)	Std	Std	Std
Tow coupling	Std	Std	Std
Counterweight integrated into the bumper	Std	Std	Std
Cyclone filter	Std	Std	Std
Oil cooler	Std	Std	Std

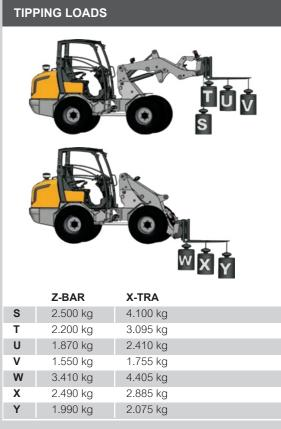
- ¹ Measured with cabin, driver, full fuel tank and earthbucket
- ² Measured with hinge point in straight position on standard tyres
- ³ Measured on standard tyres with safety roof

MI	EASUREMENTS				
		Unit	G3500	G3500	G3500
		Onic	Z-BAR	X-TRA	TELE
Α	Wheelbase	mm	1.830	1.880	1.972
В	Total length	mm	3.860	3.760	4.067
С	Length with bucket	mm	4.660	4.595	4.965
D	Length 3 point hitch	mm	565	565	565
Е	3 Point hitch in lowest position	mm	253	253	253
F	3 Point hitch in highest position	mm	652	652	652
G	Seat height	mm	1.270	1.270	1.270
Н	Max. height with safety roof	mm	2.275	2.275	2.275
-1	Max. height with cabin	mm	2.275	2.275	2.275
J	Height front frame	mm	1.720	1.690	1.775
K	Max. dumping height	mm	2.375	1.720	3.410
L	Lifting height	mm	3.292	2.703	4.312
M	Height with bucket	mm	3.930	3.325	4.955
N	Rollback angle on the ground	degrees	43	43	42
0	Rollback angle at max. lift height	degrees	54	44	55
Р	Max. angle for bucket emptying	degrees	40	46	37
Q	Drive-up angle	degrees	22	22	22
R	Outer size of tires	ø mm	940	940	940
1A	Turning radius with bucket	mm	3.425	3.410	3.615
1B	Turning radius on outer edge	mm	2.970	3.025	3.150
10	Inner turning radius	mm	1.525	1.590	1.675
1D	Width on standard tyres	mm	1.340	1.340	1.340









WHR.

DRIVETRAIN	G3500 Z-BAR	G3500 X-TRA	G3500 TELE
Hand throttle	0	0	0
CABIN			
ROPS/FOPS cabin incl. heating, radio and speakers, 2 side mirrors, 2 working lights (halogen) at front and back	0	0	0
ROPS/FOPS safety roof deluxe incl. front and rear window, windscreen wiper front and rear, safety doors,	O	O	
side mirrors, 2 working lights (halogen) at front and back	0	0	0
Glass doors, set (left+right) for ROPS/FOPS safety roof deluxe	0	0	0
Heating (Only possible in combination with glass doors left and right)	0	0	0
Air condition for ROPS/FOPS cabin	0	0	0
Radio incl. speakers (for both ROPS/FOPS safety roof deluxe and cabin)	0	0	0
DAB+ radio with bluetooth and USB 2.0 incl. speakers (for both ROPS/FOPS safety roof deluxe and cabin)	0	0	0
Cabin mat	0	0	0
Side mirrors (for standard ROPS/FOPS safety roof)	0	0	0
Side mirrors large (for both ROPS/FOPS safety roof deluxe and cabin)	0	0	0
HYDRAULIC CONNECTIONS ON LIFTING ARM			
Hose rupture protection on lift and top cylinder + transport securing device (floating position expires)	0	0	std
Hose rupture protection on lift and top cylinder + floating position + transport securing device	0	0	0
Transport securing device	0	0	0
1x double acting hydraulic function, proportional in joystick with memory function	0	0	0
1x extra double acting hydraulic function, mechanical	0	0	0
1x extra double acting hydraulic function, proportional in joystick with memory function	0	0	0
2x extra double acting hydraulic function, proportional in joystick with memory function	0	0	0
1x extra double acting hydraulic function, mechanical + 1x extra double acting hydraulic function, proportional in joystick	0	0	0
Electrically switchable tandem pump 50 ltr/min (1x extra single acting hydraulic function + free return)	0	0	0
Single-side hydraulic hold on additional function	0	0	0
Double-side hydraulic hold on additional function	0	0	0
Double-side hydraulic hold on additional function	0	0	0
Free hydraulic return	0	0	0
HYDRAULIC CONNECTIONS AT THE BACK			
1x extra double acting hydraulic function, mechanical 70 ltr/min 220 bar	0	0	0
1x extra double acting hydraulic function, proportional in joystick with memory function 70 ltr/min 220 bar	0	0	0
Leak oil connection	0	0	0
Free hydraulic return	0	0	0
LIGHTING			
Additional working light (halogen or LED) front, on lifting arm	0	0	0
Additional working light (halogen or LED) front, on safety roof (max. 2)	0	0	0
Additional working light (halogen or LED) rear, behind the seat (max. 2)	0	0	0
Flashing/warning light (halogen or LED) on safety roof (max. 2)	0	0	0
Traffic lights (halogen or LED)	0	0	0
License plate holder with illumination (only possible in combination with traffic lights)	0	0	0
2x Flashers (LED) front + 2x Flashers (LED) rear, on safety roof	0	0	0
EL FOTDIO AL			
ELECTRICAL Cuitable of 10 Vallace last 2 min (may 2). Receible on lifting arm at the book of machine on in orbits.	0		
Switched 12 Volt socket, 3-pin (max. 2). Possible on lifting arm, at the back of machine or in cabin	0	0	0
13-pin trailer socket to the back (only possible in combination with traffic lights)	0	0	0
Battery, 100 Ah Engine heater (Coolant). 110V of 220V	0	0	0
Engine neuter (coolaire). They of 2200	O	U	
OTHER OPTIONS	_	_	
Machine sprayed in RAL company colour	0	0	0
Back-up alarm (acoustic)	0	0	0
Mudguard wideners The level and the level	0	0	0
Towing hook at the back	0	0	0
Towing hook + tow wall	0	0	0
Counterweight (200kg) under the machine	0	0	0
Different hitch	0	0	0
Boom suspension Wheel check (max, 2 pcs)	0	0	0
Wheel chock (max. 2 pcs) Road specification (ask your dealer for details)	0	0	0
Noau specification (ask your dealer for details)	U	U	J

MAINTENANCE



Performing maintenance to the G3500 is no problem at all because the service points are easy to reach. Filters, hydraulic system and engine can be freely accessed via the easy-toopen bonnet, tilting cab or other service panels. This ensures that daily checks and maintenance can be carried out quickly and in a safe manner.

GENUINE GIANT PARTS



The usage of genuine GIANT parts ensure reliable, efficient and safe operation of your machine. We only use the best quality components and test them severely before we introduce a new model. All these parts are vital for the best possible performance and minimising downtime. Keeping your GIANT 100% original saves money for the owner because of reduced maintenance costs and a higher resale value once the machine is resold.

SERVICE & SUPPORT



At TOBROCO-GIANT we offer support, service and high quality At TOBROCO-GIANT we know all the details about our parts to protect the investment that you have made in GIANT machinery. Together with our dealers we are available to make sure that your machine performs in the best possible way. This increases your productivity and will result in an even better return on your investment.

TRAINING



machines. That is why we offer an extensive training program to our dealers. Not only on the newest features or attachments, but also on how to service a machine to the highest standards.



"Developed in The Netherlands, built for the world"

> Within 25 years, TOBROCO-GIANT has grown into a global player in compact machines with one of the broadest portfolios in the industry. The wide range of implements ensures that all work can be carried out with one machine. This means that GIANT machines can be used all year round for all kinds of work.

In a modern factory in the Netherlands, machines and attachments are developed and produced in-house. By using the most modern technology, ensuring continuous and applying the best components from Kubota, Bosch Rexroth and Comer, GIANT machines and attachments are produced with the greatest care and quality.

Every day, the team of more than 450 employees in the Netherlands, Hungary and America focuses with passion and enthusiasm on complete customer satisfaction.

THE FUTURE IS ELECTRIC

The demand for compact electrical equipment is an unstoppable trend. With Jungheinrich, TOBROCO-GIANT has found a global and reliable partner with expertise when it comes to developing electrical machines. Everything is aimed at developing an electric version of each GIANT along to the diesel version in the long term.

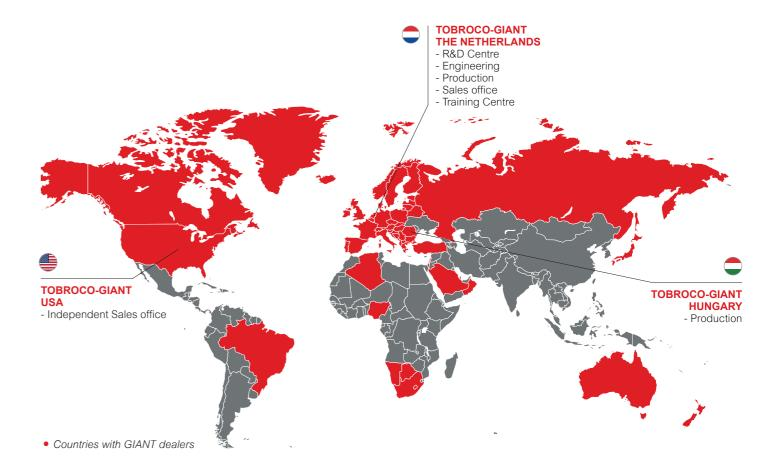
DEALER NETWORK

With a large network of dedicated dealers we like to be close to our customers to provide the machines, service and parts that you demand. All dealers are supported by a team of experts from the head office of TOBROCO-GIANT in Oisterwijk, The Netherlands.









ALL MODELS

TOBROCO-GIANT has been manufacturing high-quality GIANT machines and attachments since 1996 when we opened our first factory in The Netherlands. Today, TOBROCO-GIANT offers one of the broadest product portfolios in the business with 35 different models sold in 60 countries. TOBROCO-GIANT supplies machines with service weight from 750 kg until 6.000 kg with engines from 20 hp up to 76 hp for the worldwide machine market.

Which machine will you choose?



SK212G SK202D SK252D



D204SW D254SW



D204SW TELE **D254SW TELE**



G1500 **G1500 X-TRA**



G2200 (X-TRA) **G2200 HD (X-TRA)** G2200 HD+ (X-TRA)



G2200E

G2200E X-TRA



G2300 HD G2300 X-TRA HD



G2500 HD **G2500 X-TRA HD**



G2700 HD (X-TRA) G2700 HD+ (X-TRA)



G3500 X-TRA G3500 TELE



G5000 **G5000 X-TRA G5000 TELE**



Electric



TOBROCO-GIANT

Industrielaan 2

5061 KC Oisterwijk (The Netherlands)

Tel +31 (0)13-5211212 Fax: +31 (0)13-5234045

Internet: www.tobroco-giant.com E-Mail: info@tobroco-giant.com

Article number and P00133500EN version

All technical data in this brochure refer to under Central European operating conditions tested series models and describe the standard functions. Specifications and their An etailitical data in this producine feller to under Central European operating conductors tested series modes and describe the standard influences, Specifications and near modes of operation, as well as accessories, depend on the model and the options of the product, as well as country-specific regulations in the country of sale. Images may show non - listed or non standard available products. The descriptions, illustrations, weights and technical data are not binding and are in accordance with the state of the art at the time of going to press. Changes in the design, equipment, optics and technology are due to the continuous development of its products without prior notice. Do you need special functions which are only available through the use of additional components and / or under special circumstances, please contact us! We will be happy to answer your questions and let you know whether and under what conditions regarding the product and the environmental conditions special functions are realizable. When doubts about the capacity or the performance of our products under special circumstances, we recommend to perform under controlled conditions. Testing activities despite the utmost care, we cannot rule out deviations from illustrations or dimensions, calculation errors, misprints or omissions in this brochure. We therefore accept no liability for the correctness, and completeness of the information contained in this brochure. As a part of rule Georgia Terms and Conditions we quarantee the proper functioning of our the correctness and completeness of the information contained in this brochure. As part of our General Terms and Conditions, we guarantee the proper functioning of our products. Furthermore Linear guarantees we provide in principle. A further liability than outlined in our Terms and Conditions is excluded.